

# Labor and Employment 2018 Symposium

### **Buy American, Hire American?**

#### **Dorsey Speakers**


Saiko McIvor Of Counsel Dorsey & Whitney LLP Minneapolis, Minnesota (612) 340-8872 mcivor.saiko@dorsey.com

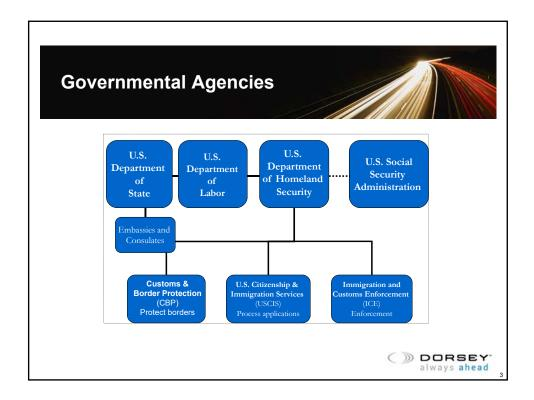
**leva Aubin** Associate Dorsey & Whitney LLP Seattle, Washington aubin.ieva@dorsey.com (206) 903-2458

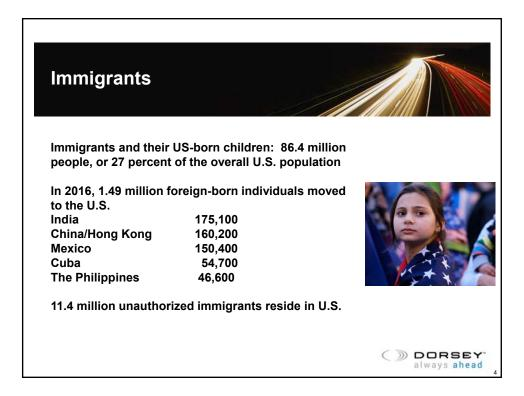
#### Contents

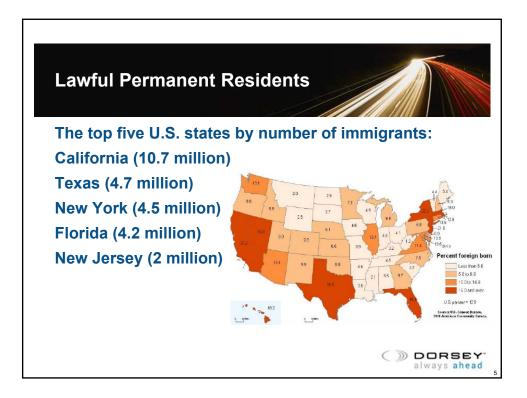
1. PowerPoint Presentation

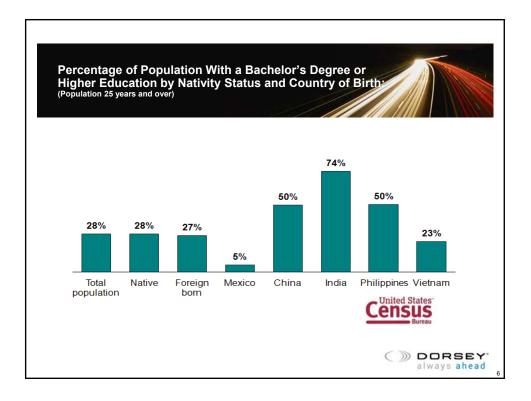


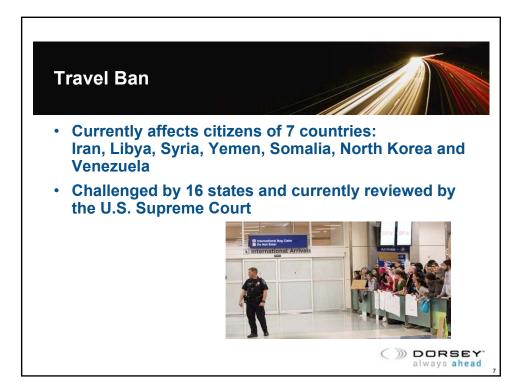




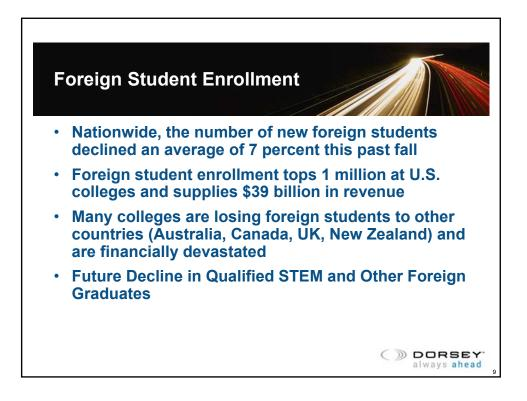




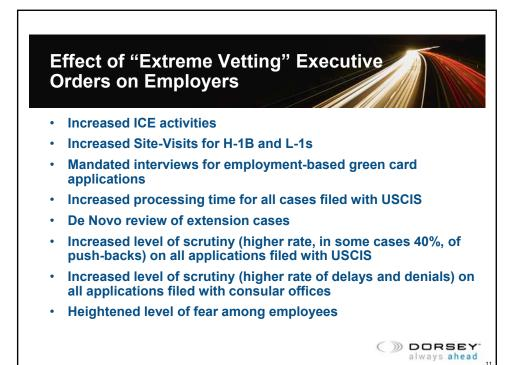




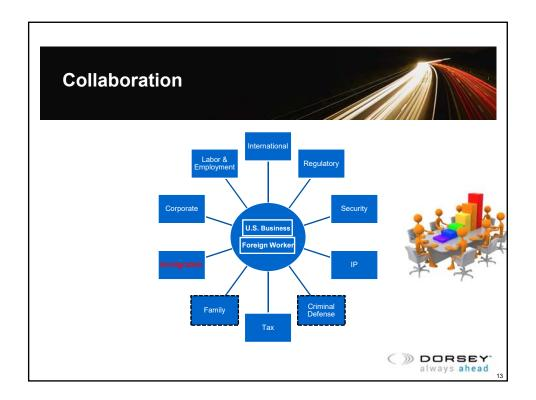












	n Non-Immigrant Visa cations		
Visa Category	Purpose of Travel	Required: Before applyin for visa*	
E-3	Australian professional specialty	DOL	
B-1/B-2	Business visitor/Visitor for Pleasure	N/A	
J	Exchange visitor	SEVIS	
H-1B1	Free Trade Agreement (FTA) Professional: Chile, Singapore	DOL	
Q	International cultural exchange visitor	USCIS	
L	Intra-company transferee	USCIS	
TN/TD	NAFTA professional worker: Mexico, Canada	N/A	
Р	Performing athlete, artist, entertainer	USCIS	
R	Religious worker	USCIS	
H-1B	Specialty occupation worker	DOL then USCIS	
F, M	Student: academic, vocational	SEVIS	
H-2A	Temporary agricultural worker	DOL then USCIS	
H-2B	Temporary worker performing other services or labor of a temporary or seasonal nature.	DOL then USCIS	
E-1/E-2	Treaty trader/treaty investor	N/A	
*Before app DOL: USCIS: SEVIS: N/A:	lying for a visa stamp at a U.S. embassy or consulate, the following is ree The U.S. employer must obtain foreign labor certification from the DC The USCIS must approve the petition or application Program approval must be entered in the Student and Exchange Visi Not Applicable - additional approval by another U.S. government age	DL itor Information System (SEV	



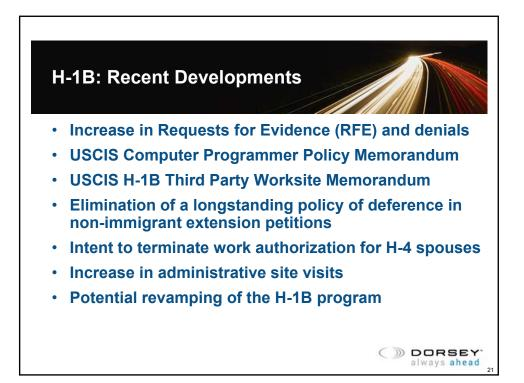
H-1B: Prevailing	Wage
FLC Wage Results New	Quick Search New Search Wizard
You selected the All Inc	lustries database for 7/2017 - 6/2018.
Your search returned th Area Code: Area Title: OES/SOC Code: OES/SOC Title: GeoLevel: Level 1 Wage: Level 2 Wage: Level 3 Wage: Level 4 Wage: Mean Wage (H-2B):	ne following: Print Format 33460 Minneapolis-St. Paul-Bloomington, MN-WI MSA 15-1132 Software Developers, Applications 1 \$30.58 hour - \$63,606 year \$37.80 hour - \$63,606 year \$37.80 hour - \$78,624 year \$45.01 hour - \$93,621 year \$45.01 hour - \$93,621 year
This wage applies to th	e following O*Net occupations:
15-1132.00 Software	e Developers, Applications
specialized utility solutions. Design of optimizing ope within an applica development as O <sup>®</sup> Net <sup>rm</sup> JobZone	and modify general computer applications software or programs. Analyze user needs and develop software software or customize software for client use with the aim rational efficiency. May analyze and design databases tion area, working individually or coordinating database part of a team. May supervise computer programmers. :: 4 ning Code: No Level Set



	the Petitioners tions (FY 2017			
	Computer Systems Analysts	248,839	22.6%	
	Software Developers, Applications	177,285	16.1%	
	Computer Occupations, All Other	102,363	9.3%	
	Computer Programmers	102,008	9.2%	
Top 10 Occupations	Software Developers, System Software	64,248	5.8%	
(based on SOC Codes)	Management Analysts	45,293	4.1%	
	Accountants and Auditors	30,599	2.8%	
	Electronics Engineers, Except Computer	30,126	2.7%	
	Operations Research Analysts	25,510	2.3%	
	Financial Analysts	17,221	1.6%	
Source: U.S. Departm	ent of Labor		$\bigcirc$	DORSEY" always ahead

	Are the Petitic s (FY 2017)	oners Loc	ated
	California	255,661	23.2%
	Texas	111,598	10.1%
	New York	85,709	7.8%
	New Jersey	64,210	5.8%
Тор 10	Illinois	54,369	4.9%
States	Pennsylvania	50,106	4.5%
	Washington	49,712	4.5%
	Florida	39,449	3.6%
	Massachusetts	37,457	3.4%
	Georgia	35,901	3.3%
Source: U.S. Dep	artment of Labor		

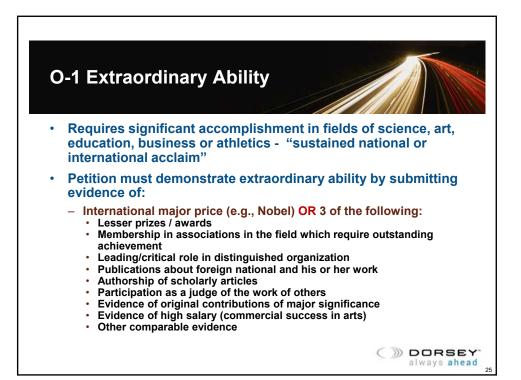
H-1B: MN State Statistic	s		
Occupation	Positions Certified	Average Wage Offer	
Computer Systems Analysts	5,176	\$77,056.64	
Software Developers, Applications	2,604	\$83,457.21	
Computer Occupations, All Other	1,878	\$70,401.13	
Computer Programmers	1,726	\$67,143.20	
Management Analysts	1,025	\$76,668.60	
Source: DOL (2016)			
			DRSE ays ahea





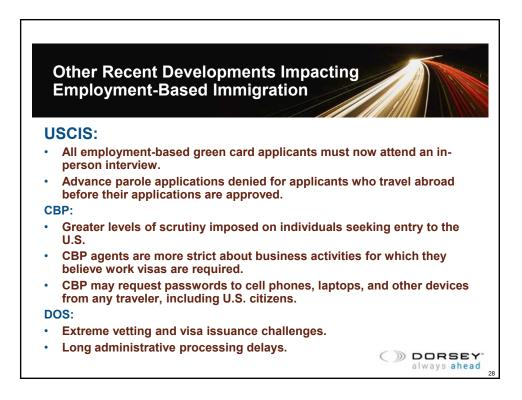


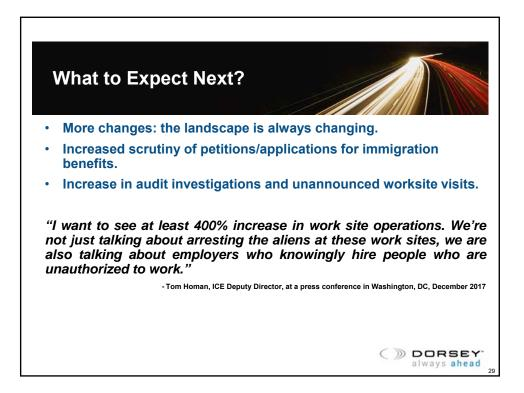














## Questions?



Saiko Y. McIvor, Of Counsel Immigration <u>mcivor.saiko@dorsey.com</u> (612) 340-8872



leva Aubin, Associate Immigration Labor & Employment <u>aubin.ieva@dorsey.com</u> (206) 903-2458

() DORSEY always ahead

31